

Dr. Wayne Anderson, Interim Superintendent Wendy LaPointe, Director of Finance Marc Duff, Business Services Consultant



Assumptions/Challenges Updates

- School District of BELOIT
- Beloit Proud.

- Declining membership 3 year avg = 6,331 6,334 (PY 6,519)
 2020-2021 = 6,263 2021-2022 = 6,451 2022-2023 = 6,287
- \$0 Increase in State Per-Pupil Funding or Revenue Limit allowance
- Includes \$689,257 of Gov. Evers Get Kids Ahead Federal Funding
- Use of \$6.6 million of available ESSER Federal Funding
- 2022 District equalized property value increased 19.73%
- Non-recurring TID Closure in 2022-2023 provides \$1,250,000 in one-time revenue
- Additional \$757,764
 \$752,175
 of State General Aid due to prior year expenditure levels
- Salary adjustments
 - Professional Educators \$1,250 approved for 2022-2023
 - All other categories = 2.0%
 - Implementation of new compensation model \$600,000
 - Implementation of longevity pay \$600,000
- Health Insurance Premium increase of 14.7%
- Open Enrollment tuition costs were \$353,350 lower than projected
- Expense increase of \$2.1 million \$923,242 to cover estimated Independent Charter School tuition
 - Note: Independent Charter School enrollment came in at 451.5 rather than projected 580



School District of BELOIT Beloit Proud.

Preparing and inspiring every student to succeed in life and contribute to an ever-changing world.

Expenditures

- Reduced staffing approximately 28 FTE
- Department & School Budget & Expense Reductions

Revenues

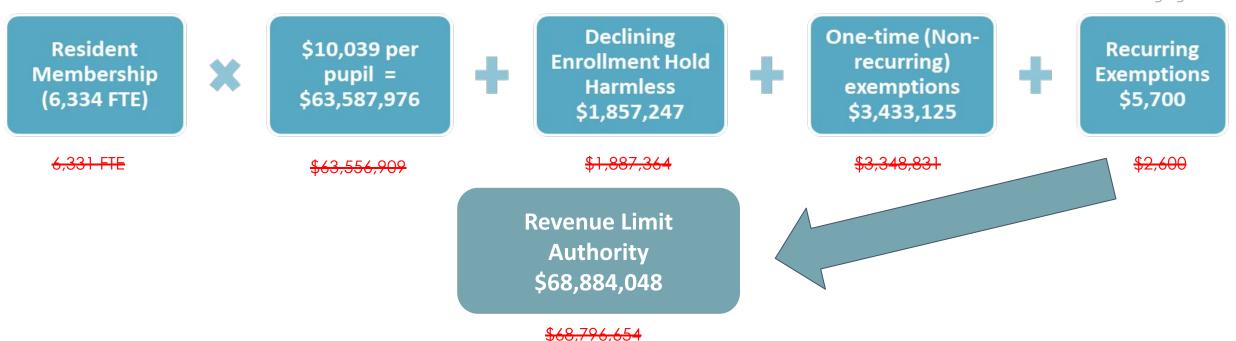
- Includes \$689,257 of Gov. Evers Get Kids Ahead Federal Funding
- Use of \$6.6 million of available ESSER Federal Funding
- Non-recurring TID Closure in 2022-2023 = \$1,250,000

Revenue Limit Authority



Beloit Proud.

Preparing and inspiring every student to succeed in life and contribute to an ever-changing world.

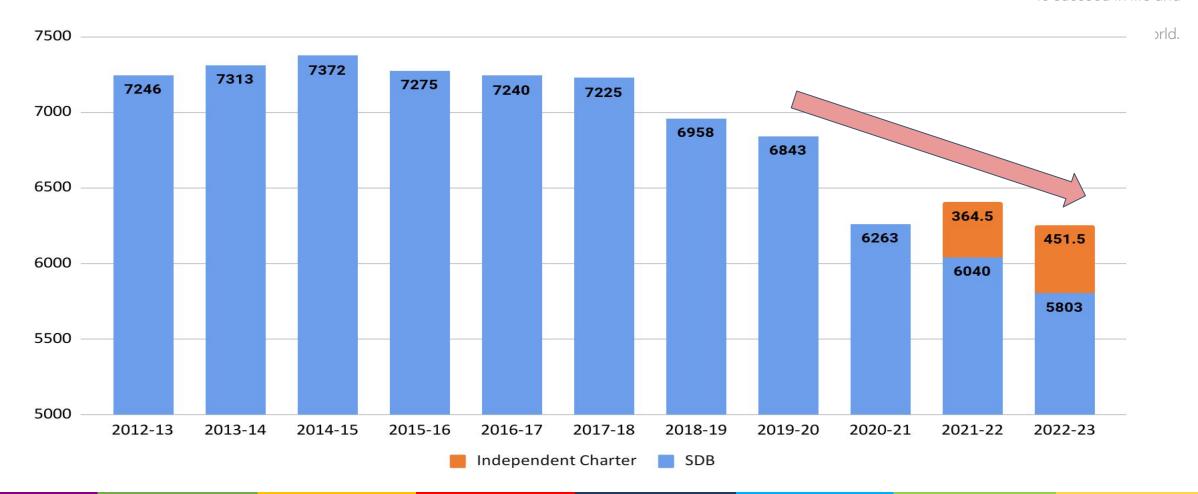


(Three Year Avg FTE 6,334 x Per Pupil \$10,039.15) + Hold Harmless \$1,857,247 + One Time Non-Recurring Exemptions \$3,433,125 (Declining Enrollment = \$1,857,243 + Prior Year Open Enrollment Not Counted = \$149,323 + WPCP & RCPC Parent Choice = \$1,426,559) + Recurring Exemptions (\$5,700 Transfer of Service)

Revenue Limit Membership

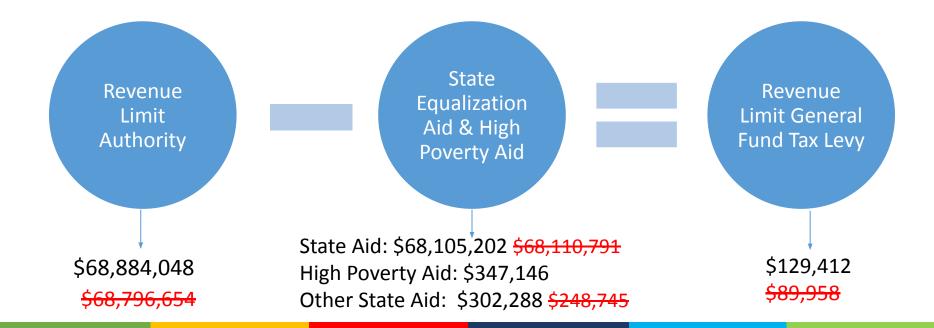


Preparing and inspiring every student to succeed in life and



Revenue Limit Tax Levy / General Aid

- General State EQ Aid Increased \$752,175
- Equalized property value (prior year valuation)
 - Determines the percentage of "who pays"
 - Increased 12.5% for 2022 calculation
- Membership
 - Average the last three pupil counts (Sept. 2020, Sept. 2021, Sept. 2022 and Summer School FTE)
 - Pupil counts include Independent Charter and Private voucher school students
- Higher prior year expenses resulted in higher General Aid in current year





Beloit Proud.

Revenue Sources for 2022-2023



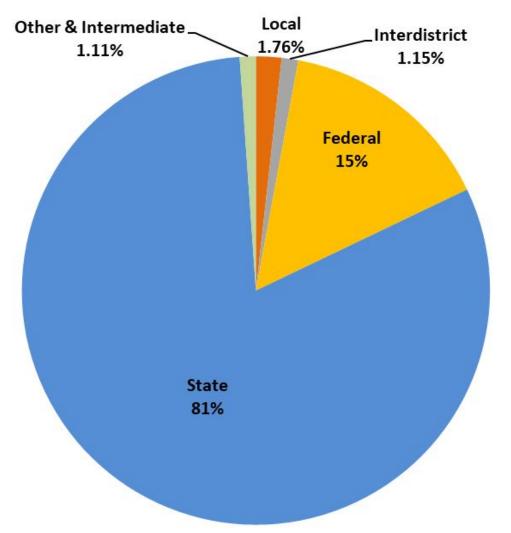
Beloit Proud.

Preparing and inspiring every student to succeed in life and contribute to an ever-changing world.

Description	General Fund (10)	Special Education (27)	Total	Percentage of Budget
110 Transfers		\$9,798,338	\$9,798,338	
211 Tax Levy	\$129,412		\$129,412	.13%
200 Other Local	\$1,546,559		\$1,546,559	1.52%
300 Interdistrict	\$1,091,004		\$1,091,004	1.07%
500 Intermediate	\$66,300		\$66,300	.07%
621 General State Aid	\$68,452,348		\$68,452,348	67.33%
600 State Sources	\$8,541,271	\$4,398,000	\$12,939,271	12.73%
700 Federal Sources	\$14,253,915	\$2,199,570	\$16,453,485	16.18%
800 Asset Sales	\$222,350		\$222,350	0.22%
900 Other Revenues	\$768,590	\$3,000	\$771,590	0.76%
Budget Totals	\$95,071,749	\$16,398,908	\$111,470,657	

80%

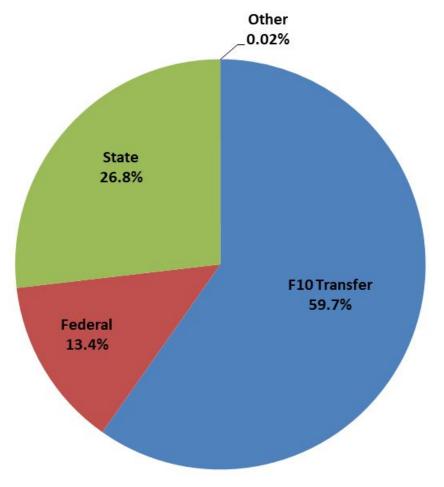
General Fund Revenue by Source





Beloit Proud.

Special Education Fund Revenue by Source





Beloit Proud.

Expenses by Object for 2022-2023

School District of
BELOIT

Beloit Proud.

Preparing and inspiring every student to succeed in life and contribute to an ever-changing world.

Compared to
Preliminary Budget,
this area is down by
over \$1.5 million
due to lower ICS
and OE tuition cost

Description	General Fund (10)	Special Education (27)	Total	Percentage of Budget
100 Salaries	\$39,300,136	\$9,363,875	\$48,664,011	42.00%
200 Benefits	\$18,185,010	\$5,074,916	\$23,259,926	20.07%
300 Purchased Serv	\$26,228,497	\$1,834,274	\$28,062,771	24.22%
400 Non-Capital	\$3,231,469	\$124,344	\$3,355,813	2.90%
500 Capital	\$577,571	\$1,000	\$578,571	0.50%
600 Capital Leases	\$434,423		\$434,423	0.37%
700 Insurance	\$574,588		\$574,588	0.50%
800 Fund Transfers	\$10,775,167		\$10,775,167	9.30%
900 Other Objects	\$171,668	\$500	\$172,168	0.15%
Budget Totals	\$99,478,529	\$16,398,909	\$115,877,438	

Expenses by Function for 2022-2023



Beloit Proud.

Preparing and inspiring every student to succeed in life and contribute to an ever-changing world.

	General Fund 10	Special Ed Fund 27	Total	Percent
Instruction	\$39,084,651.00	\$11,047,812.00	\$50,132,463.00	47.70%
Instructional Support	\$11,532,970.00	\$3,582,085.00	\$15,115,055.00	14.38%
Administration	\$7,338,028.00		\$7,338,028.00	6.98%
Facilities, Trans, Business Serv	\$12,847,622.00	\$1,106,993.00	\$13,954,615.00	13.28%
Central Services	\$1,356,878.00	\$8,175.00	\$1,365,053.00	1.30%
Insurance & Debt	\$1,009,011.00		\$1,009,011.00	0.96%
Tech & Other Support Services	\$1,980,952.00		\$1,980,952.00	1.88%
Instructional Service Payments	\$7,943,995.00	\$653,843.00	\$8,597,838.00	8.18%
Private School Vouchers	\$1,426,559.00		\$1,426,559.00	1.36%
Charter School Payments	\$4,182,696.00		\$4,182,696.00	3.98%
TOTAL	\$88,703,362.00	\$16,398,908.00	\$105,102,270.00	

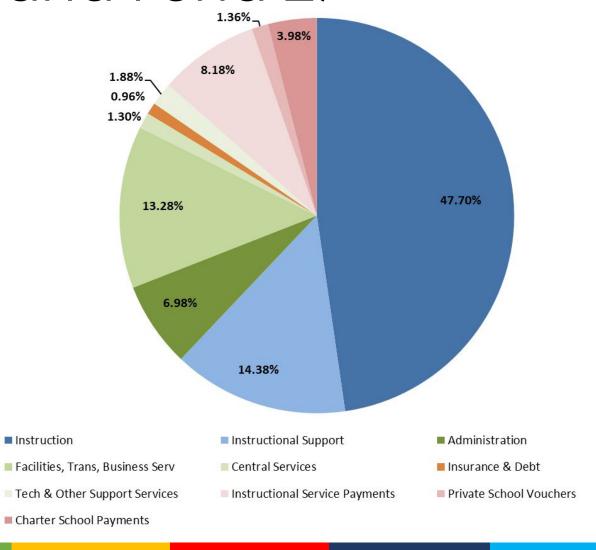
Prelim Bud Amt

\$8,951,188

\$1,400,433

\$5,373,120

Expenditures by Function Funds 10 and Fund 27





Beloit Proud.





Preparing and inspiring every student to succeed in life and contribute to an ever-changing world.

	Actual 2016-17	Actual 2017-18	Actual 2018-19	Actual 2019-20	Actual 2020-21	Actual 2021-22	Budget 2022-23
Fund Balance	17,674,909	18,653,126	17,166,060	20,341,939	20,460,378	14,227,082	9,820,302
\$ Variance	4,106,637	978,217	-1,487,066	3,175,879	118,439	-6,233,296	-4,406,780
Percentage of General Fund Expenditures	21.64%	21.8%	18.44%	22.57%	22.37%	14.23%	9.87%

Prelim Budget 8,229,413 -5,997,669 8.14%





	All Funds Levy	Mill Rate	Property Tax Effect per \$100K assessed value
2022-2023	\$11,189,871	\$4.78	-\$532
2021-2022	\$19,731,301	\$10.10	-\$0
2020-2021	\$17,585,022	\$10.10	-\$18
2019-2020	\$16,533,493	\$10.30	-\$143
2018-2019	\$17,585,022	\$11.73	+\$19



Other Funds

	Beginning Bal	Revenues	Expenses	Ending Balance
Special Project Fund 21	\$299,242.84	\$150,000.00	\$150,000.00	\$299,242.84
Debt Service Fund 38	\$672,920.96	\$961,899.00	\$948,712.00	\$686,107.96
Debt Service Fund 39	\$9,222,434.50	\$11,093,659.00	\$4,183,438.00	\$16,132,655.50
Food Service Fund 50	\$1,988,034.23	\$5,002,679.00	\$6,086,693.00	\$904,020.23
OPEB Trust Fund 73	\$3,637,803.52	\$92,892.00	\$120,000.00	\$3,610,695.52
Community Service Fund 80	\$206,959.71	\$50,000.00	\$50,000.00	\$206,959.71
Cooperative Program Fund 99	\$0.00	\$45,932.00	\$45,932.00	\$0.00





- Fund Balance policy states reserves should be between 14 and 25 percent of prior year general fund expenditures not including grants or one-time expenses
- Budget will continue to be monitored and updated
 - Continued review of staff and benefit costs
 - Monitor revenues for budget vs actual
 - Departments monitor budgets to meet targets
 - Update budget as needed and strive for budget targets
- Budget includes state and federal grant estimates
 - No grant budget adjustment needed



Copies Available

- SDB Website https://www.sdb.k12.wi.us/domain/2666
- George Kolak Education Center, 1500 4th Street, Beloit, WI



Beloit Proud.





Beloit Proud.